

## **Quick and Easy Outhouse Plans**

Free plans to help you build your own Outhouse!

Kits available for \$200. Kit includes everything except skis. All the pieces are cut and ready for you to assemble.

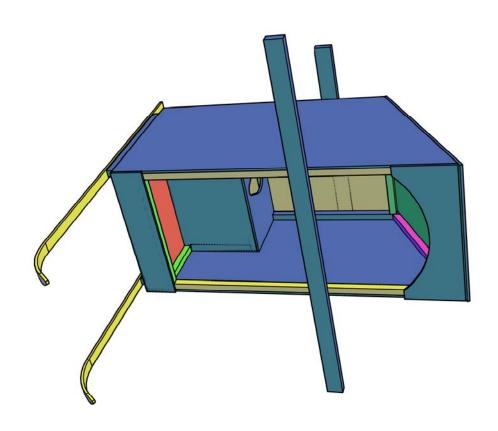
Completed Outhouse available for \$250. Delivered to the Anchorage Bowl area only. No skis included.





This is a FUNdraising event to help send UAA Students to areas in the United States that have been devastated by hurricanes, tornados, or floods. Every year we send a group down to assist Habitat for Humanity in building affordable housing for people displaced by natural disasters. We are the AE club @ UAA. Our website is: AEclubUAA.com Facebook: AEclubatUAA. Contact person: Bob Maxwell 786-4914.





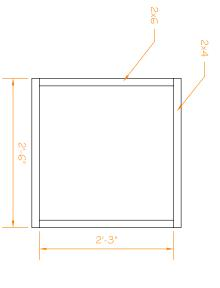
## Materials

I pair cross country skis
3 sheets 4'x8' - 1/2" plywood or OSB
1-8' - 2x6
3-8' - 2x4
8-8' - 2x2
1# - 3" screws to assemble frame \$\pi\$ platform
2# - 1 1/4" screws to attach skin

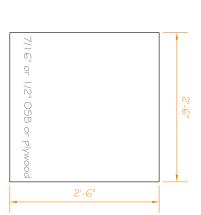
Toilet paper holder Toilet paper

Reading material

## Skis mount to 2x6s



Platform



requirements for the Traditional Class This outhouse meets all Notes:

Decorate to taste (PG rating) Push bars are 7' and 55"

## The Frame

A = 7@27"B = 2@66" longest point - 30° cut C = 2@49.5" longest point - 30° cut D = 2@31.3/16" parallelogram - 30° cut E = 2@15" F = 1.030" G = 2@11.5"

Front of Seat 5'-10" Side 2'-61 4'-4<u>3</u>" 1'-6" Side 2'-7" Roof 3 0 Foot brace Teader 2" 2'-7" ق Back 5-6 2'-6" 4'-4<u>3</u>" 2'-7" 2-6 Seat \_ نٍ 2'-6"

The Skin 3 sheets of  $4' \times 8' - 1/2''$  plywood or OSB